HARDSCAPE BOOK







TABLE OF CONTENTS ▶



PROJECT INSPIRATION



PORCELAIN PAVERS



REMODEL PAVERS



WALLS



PAVERS




ANTIQUED COLLECTION



GREEN COLLECTION


Paver Application Matrix	.52
Paver Installation Patterns	. 73
Fire Pits	.80
Color Matrix	.84
Gator Accessories	.86
Lighting	.88
Locations	.89
Warranty	.89





TRANSFORM

For over two decades, Tremron has transformed the southern landscape with unrivaled hardscape products. It is our continued dedication to innovative design and quality that has been the cornerstone to our success.



BACKYARD DESIGN ►

INVITING. RELAXED. ELEGANT.

Envision an outdoor space that beckons loved ones to gather; with the complete line of Tremron hardscape products, bringing those dreams to life has never been easier. Possibilities abound, limited only by your imagination. Tremron's innovative pavers and wall blocks create an elegantly unified landscape that will be the envy of the neighborhood.

MEGA OLDE TOWNE PAVERS, STONEGATE® KITCHEN AND MUNICH FIRE PIT - SIERRA



OLDE TOWNE 3PC PAVERS & STONEGATE® WALL - SAND DUNE

Inspired by nature but created by Tremron, our hardscape products offer an everlasting elegance that creates a sense of luxury and ease.



Elevate the appearance of your pool with pavers from Tremron. Full size pavers are the perfect choice for new pool construction, while thin remodel pavers are designed to overlay existing concrete for pool deck renovation projects.

POOL DECKS ►

ENDURING. REFINED. TIMELESS.



PORCELAIN - GYPSUM

When you choose Tremron pavers for your pool deck, you not only create a certain sense of luxury, you also get the assurance of an enduring product that will maintain its beauty with each passing year.



OUTDOOR KITCHENS > BEAUTY. COMFORT. FUNCTION.

OLDE TOWNE 3PC PAVERS AND STONEGATE® - SAND DUNE

Kitchens have long been considered the heart of the home; bring that sense of comfort outside with an outdoor kitchen created with Tremron wall blocks.

Integrate a pergola and lighting to enhance the beauty and function of your summer kitchen. Complete your outdoor cooking space by adding in your choice of appliances and grill.




MEGA OLDE TOWNE PAVERS & STONEGATE® WALL - SIERRA



FIREPLACES >

BOLD. ALLURING. STATELY.



STONEGATE® - SIERRA

Capture the beauty of European estates while making year-around use of the outdoors with a Tremron Fireplace. Entertain loved ones even during the chilliest of nights while keeping cozy with this grand centerpiece, or easily incorporate a pizza oven to embody an Old World essence and add flair to your dishes.

Seamlessly integrate a custom fireplace into your backyard hardscape design using Stonegate or Munich wall blocks, transforming your backyard dreams into a beautiful reality.



SEATING WALLS > ACCOMMODATING. GRAND. TRANSFORMING.

Form meets function while creating an intimate environment that is sure to make a grand statement. Tremron Seating Walls offer an elegant appearance and versatile design, while quality construction makes for an impressive and lasting addition to any outdoor setting. Tremron's Seating Wall Products are manufactured in colors designed to coordinate with and complement our extensive line of quality pavers, creating an elegantly unified outdoor space. In addition, seating walls can be used as retaining walls to create support for grade changes and to prevent erosion.

STONEHURST PAVERS AND STONEGATE® WALL - SIERRA



STONEGATE® - SIERRA



FIRE PITS ►

RELAXED ELEGANCE


A fire pit is a great addition to any hardscape installation and can be installed during the initial phase of patio construction or as a future upgrade.

14



STONEGATE® - SIERRA

Create a natural gathering space for friends and family with a fire pit by Tremron. Whether you're roasting marshmallows over laughter and stories or sipping wine for two, memories are sure to be created year after year with this festive feature added to your outdoor living space.



DRIVEWAYS >

CHARACTER. PERFORMANCE. TRANSFORMING.

your home.



OLDE TOWNE - SIERRA

Evoke a sense of classic European elegance and add a touch of timelessness when you install any one of our driveway pavers. With several color options to choose from, we make it easy to find the perfect complement to your home.

Tremron pavers add personality and charm to your home's entrance, while simultaneously creating instant curb appeal and increasing the value of



BEAUTY. QUALITY. VALUE.

4x8 BRICK - AUTUMN BLEND



MEGA OLDE TOWNE - SIERRA

Tremron pavers have become the preferred choice amongst landscape professionals and homeowners in the southeast. From classic Old World to sleek contemporary designs, our pavers capture the beauty of natural stone, yet offer exceptional durability, ease, and quality.

Tremron pavers are backed by a 25-year warranty ensuring that you will enjoy the rich color and texture of Tremron pavers for years to come.



4x8 BRICK - GRANITE

4x8 BRICK ►

Tremron's 4x8 Brick Pavers offer durable quality that stand the test of time. The tried and true shape of our brick pavers combines simplicity with sophistication and versatility. Offered in a variety of colors, these pavers will look great whether you install them in running bond, basket weave, or herringbone patterns.



4x8 #PV21040



AUTUMN BLEND

GLACIER





TOP: 4x8 BRICK - SAND DUNE, BOTTOM: 4x8 BRICK - AUTUMN BLEND

Standard Colors:

SAND DUNE



ARISTONE - SANDSTONE

ARISTONE ►

Aristone pavers are available in the following sizes: 8"x12", 12"x12", 16"x16" and Plank, and have a ground face that exposes the aggregates within the paver to provide a uniquely elegant alternative to traditional pavers. Although they are commonly used for commercial applications, Aristone pavers are also well-suited for residential pool decks and patios.



12x12

#PV21440F

8x12 #PV21430F

16x16 #PV21450F




GREY




ARISTONE - GREY

Standard Colors:



SANDSTONE

WHITE

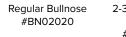


BULLNOSE - SIERRA

BULLNOSE COPING ►

Bullnose coping is a perfect addition to any hardscape project and is most commonly used as the finished edge around pools. However, bullnose coping can also be used as a highlight to an entryway, steps or any other application requiring a finished edge.





2-3/4" Remodel Bullnose #BN02080

4" Remodel Bullnose #BN02100







SANDSTONE

SIERRA





TOP: BULLNOSE - SIERRA, BOTTOM: BULLNOSE - TAUPE

Standard Colors:



OLD CHICAGO





TAN



CLAY PAVERS - OLD COLUMBIA

CLAY PAVERS ►

If you are seeking a truly unique look, then consider our Old Columbia Clay Pavers. Made from all-natural materials combined with the method in which they were obtained, rest assured this is the most eco-friendly clay paving option available.



4x8 #PVCP21176A1020Z

Standard Colors:




OLD COLUMBIA





TOP/BOTTOM: CLAY PAVERS - OLD COLUMBIA





MEGA OLDE TOWNE - SIERRA

MEGA OLDE TOWNE ►

Our classic European look on a larger scale. Mega Olde Towne pavers are the perfect choice for large projects or when your design demands a dramatic paving style. Mega Olde Towne provides all the features of the popular Stonehurst paver, while offering a sleek smooth surface.



6x9, 9x9, 9x12 #PV21330



AUTUMN BLEND

GLACIER





TOP: MEGA OLDE TOWNE - GLACIER, BOTTOM: MEGA OLDE TOWNE - SIERRA

Standard Colors:

SAND DUNE



OLDE TOWNE - SAND DUNE

OLDE TOWNE ►

Olde Towne is the classic choice for hardscape projects where the smaller format of classic European elegance is more appealing. The smaller sizes are ideal for traditional or random patterns, while the natural cobblestone appearance gives long-lasting beauty and Old World charm to any hardscape project.



Olde Towne 4x6, 6x6, 6x9 #PV21340



Olde Towne 2pc Olde Towne 6x9 6x9 #PV21380

6x6, 6x9

#PV21385



AUTUMN BLEND

GLACIER

SF per Cube: 124 / Cube Weight: 3225 lbs / Surface: Pillow Top / Olde Towne pavers are sold by the full cube only. 6x9 pavers are available in full cubes and also in bands of 25 square feet.





TOP/BOTTOM: OLDE TOWNE - SIERRA

Standard Colors:


SAND DUNE



PARK PLAZA 12x12 - SAND DUNE

PARK PLAZA >

With a wide variety of sizes and colors Park Plaza is our most versatile paver. Designed to create some of the most distinctive designs in landscape architecture through mixing and matching of coordinating styles. With multiple colors available for each shape, you can further customize your ideal. Suitable for both residential and commercial applications.





SIERRA


SANDSTONE





TOP: PARK PLAZA 12x12 - TAUPE, BOTTOM: PARK PLAZA 12x24 - SAND DUNE





PLANK COMBO - NATURAL GREY AND TAN

PLANK ▶

Rethinking traditional brick pavers, Plank pavers provide a simple yet bold statement with grand proportions perfect for driveways and patios. Plank pavers are available in a variety of 9 solid colors which offer effortless design options to complement any setting.




WHITE



SF per Cube: 102 (4x12), 101 (4x16), 58 (Combo) / Cube Weight: 2652 lbs (4x12), 2626 lbs (4x16), 2100 lbs (Combo) / Surface: Flat Top Sold in full cubes only. / Available in only one color per cube. / 2-3/8" thick Plank Pavers are not suitable for vehicular applications.

SANDSTONE





TOP: PLANK 4X12 - CHARCOAL, NATURAL GREY & WHITE BOTTOM: PLANK COMBO - CHARCOAL, SANDSTONE & WHITE

Standard Colors:





SHELLSTONE - WHITE


SHELLSTONE >>

Shellstone pavers are a ground-face product that blends oyster shells and coquina with our standard paver formula. The pavers are then ground to expose the shells and aggregates inside, creating an exposed coquina-shell finish with an airy coastal appeal for borders, pool decks, lanais, walkways, porches and more.





Standard Colors:





SHELLSTONE - WHITE



STONEHURST - GLACIER

STONEHURST ►

The muted sophistication and dimensions of Stonehurst complement a diverse range of hardscape installations, regardless of size and complexity. The natural slate stone finish of these premium pavers adds an elegant, upscale character to your home.



6x9, 9x9, 9x12 #PV21490



AUTUMN BLEND

GLACIER





TOP: STONEHURST - SAND DUNE, BOTTOM: STONEHURST - GLACIER

Standard Colors:

SAND DUNE



TEMPLEHURST - SIERRA

TEMPLEHURST ►

Templehurst redefines the classic stone paver with a contemporary flair. It features simplicity at its finest with clean lines and grand size, yet still offers a natural touch with distinctive texture and color blends. Use Templehurst pavers to create exquisite pool decks, pathways and patios.



9-1/2x12-1/2, 12-1/2x12-1/2, 12-1/2x22 #PV21210



AUTUMN BLEND

GLACIER

40





TOP: TEMPLEHURST - SAND DUNE, BOTTOM: TEMPLEHURST - SIERRA

Standard Colors:

SAND DUNE



TUSCANY - SIERRA

TUSCANY ►

Tuscany is a unique split-faced, antiqued paver mimicking granite cobbles with an exposed aggregate and black granite-like finish. Tuscany offers panache and elegance and is often the paver of choice for high-end entryways, driveways and streetscapes.



4x4 #PV31390



GLACIER

GRANITE



TOP: TUSCANY - GLACIER, BOTTOM: TUSCANY - GRANITE

Standard Colors:

OAK RUN



ULTRA COMBO - GLACIER

ULTRA COMBO >

Looking to add a contemporary feel to your hardscape design? Our two-piece Ultra Combo provides a modern lineal look that works well in both small and large settings. Available in our most popular colors, Ultra Combo is ideal for driveways, patios and pool decks.



8-3/4x8-3/4, 8-3/4x12-3/4 #PV2410

Standard Colors:



GLACIER

GRANITE

SAND DUNE




4x8 Brick Pavers

PRODUCT #	DIMENSIONS (in.)	THICKNESS (in.)	SF PER CUBE	CUBE WEIGHT (lbs.)
PV21040	4x8	2-3/8	120	3120



4" Remodel Bullnose

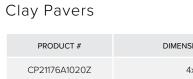
PRODUCT #	NOSE COVERAGE (in.)	DIMENSIONS (in.)	THICKNESS (in.)	UNITS PER CUBE	CUBE WEIGHT (lbs.)
BN02100	4	4x9	1	250	1,170



Aristone 8x12

PRODUCT #	DIMENSIONS (in.)	THICKNESS (in.)	SF PER CUBE	CUBE WEIGHT (lbs.)
PV21430F	8x12	2-3/8	106	2756





Mega Olde Towne

PV21330 6x9, 9x9, 9	9x12 2-3/8	116	3015



Aristone 12x12

Aristone 16x16

PRODUCT #

PV21450F

PRODUCT #	DIMENSIONS (in.)	THICKNESS (in.)	SF PER CUBE	CUBE WEIGHT (lbs.)
PV21440F	12x12	2-3/8	120	3120

THICKNESS (in.)

2-3/8

SF PER CUBE

107

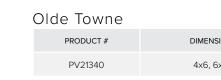
DIMENSIONS (in.)

16x16



CUBE WEIGHT (lbs.)

2780





Regular Bullnose

PRODUCT #	DIMENSIONS (in.)	THICKNESS (in.)	SF PER CUBE	CUBE WEIGHT (lbs.)
BN02020	4x9	2-3/8	455	2,184



Olde Towne 2pc

PRODUCT #	DIMENSIONS (in.)	THICKNESS (in.)	SF PER CUBE	CUBE WEIGHT (lbs.)
PV21385	6x6, 6x9	2-3/8	124	3225



PRODUCT #	DIMENSIONS (in.)	THICKNESS (in.)	SF PER CUBE	CUBE WEIGHT (lbs.)
PV21380	6x9	2-3/8	124	3225

2-3/4" Remodel Bullnose

PRODUCT #	NOSE COVERAGE (in.)	DIMENSIONS (in.)	THICKNESS (in.)	UNITS PER CUBE	CUBE WEIGHT (Ibs.)
BN02080	2-3/4	4x9	1	320	1,375

SIONS (in.)	THICKNESS (in.)	UNITS PER BOX	CUBE WEIGHT (lbs.)
4x8	2	605	4800

SIONS (in.)	THICKNESS (in.)	SF PER CUBE	CUBE WEIGHT (lbs.)
6x6, 6x9	2-3/8	124	3225



8x12 Park Plaza

PRODUCT #	DIMENSIONS (in.)	THICKNESS (in.)	SF PER CUBE	CUBE WEIGHT (lbs.)
PV21430	8×12	2-3/8	106	2,750



	Plank 4x12	
DIMENSIC	PRODUCT #	
4×1	PV21705	

Not suitable for vehicular applications.



12x12 Park Plaza

PRODUCT #	DIMENSIONS (in.)	THICKNESS (in.)	SF PER CUBE	CUBE WEIGHT (lbs.)
PV21440	12x12	2-3/8	120	3,120



Plank 4x16 PRODUCT # DIMENS PV21710 4 Not suitable for vehicular applications.

16x16 Park Plaza

PRODUCT #	DIMENSIONS (in.)	THICKNESS (in.)	SF PER CUBE	CUBE WEIGHT (lbs.)
PV21450	16x16	2-3/8	107	2,780



Plank Combo

PRODUCT #	DIMENSIONS (in.)	THICKNESS (in.)	SF PER CUBE	CUBE WEIGHT (lbs.)
PV31715	4x12, 4x16	4	58	2100

Each cube contains: 16 SF of 4"x12", 42 SF of 4"x16"



12x24 Park Plaza

PRODUCT #	DIMENSIONS (in.)	THICKNESS (in.)	SF PER CUBE	CUBE WEIGHT (lbs.)
PV21443	12x24	2-3/8	120	3,120
PV41445	12x24	4	60	2,200



Stonehurst

PRODUCT #	DIMENSIONS (in.)	THICKNESS (in.)	SF PER CUBE	CUBE WEIGHT (lbs.)
PV21490	6x9, 9x9, 9x12	2-3/8	116	3015



24x24 Park Plaza

PRODUCT #	DIMENSIONS (in.)	THICKNESS (in.)	SF PER CUBE	CUBE WEIGHT (lbs.)
PV21455	24x24	2-3/8	96	2,500



Shellstone 4x8

PRODUCT #	DIMENSIONS (in.)	THICKNESS (in.)	CUBE WEIGHT (lbs.)
PV21040G	4x8	2-3/8	3120

IENSIONS (in.)	THICKNESS (in.)	SF PER CUBE	CUBE WEIGHT (lbs.)
4x12	2-3/8	102	2652

SIONS (in.)	THICKNESS (in.)	SF PER CUBE	CUBE WEIGHT (lbs.)
ix16	2-3/8	101	2626



Shellstone 8x8

Ρ	RODUCT #	DIMENSIONS (in.)	THICKNESS (in.)	CUBE WEIGHT (lbs.)
F	PV21420G	8x8	2-3/8	2756



Tuscany	
PRODUCT #	DIMENSIO
PV31390	4x



Shellstone 8x12

PRODUCT #	DIMENSIONS (in.)	THICKNESS (in.)	CUBE WEIGHT (lbs.)
PV21430G	8x12	2-3/8	2680



Ultra Combo

PRODUCT #	DIMENSIONS (in.)	THICKNESS (in.)	SF PER CUBE	CUBE WEIGHT (lbs.)
PV2410	8-3/4x8-3/4, 8-3/4x12-3/4	2-3/8	107	2800



Shellstone 12x12

PRODUCT #	DIMENSIONS (in.)	THICKNESS (in.)	CUBE WEIGHT (lbs.)
PV21440G	12x12	2-3/8	3120



Shellstone 16x16

PRODUCT #	DIMENSIONS (in.)	THICKNESS (in.)	CUBE WEIGHT (lbs.)
PV21450G	16x16	2-3/8	2780



Templehurst

PRODUCT #	DIMENSIONS (in.)	THICKNESS (in.)	SF PER CUBE	CUBE WEIGHT (lbs.)
PV21210	9-1/4x12-1/2, 12-1/2x12-1/2, 12-1/2x22	2-3/8	116	3,015

MENSIONS (in.)	THICKNESS (in.)	SF PER CUBE	CUBE WEIGHT (lbs.)
4x4	4	72	2415

APPL	ICATION	MATRIX 🕨						•	A
NOTES			PEDESTRIAN	LIGHT VEHICULAR	MEDIUM VEHICULAR	HEAVY VEHICULAR	PERMEABLE	ADA COMPLIANT	
PRODUCT		SIZE (WxL)	THICKNESS	ΒE	LIG	ME	۳	ΒE	AD
PAVERS	4x8 Brick	4x8	60mm	x	x	x			x
PV21430F	Aristone 8x12	8x12	60mm	x	x				x
PV21440F	Aristone 12x12	12x12	60mm	x	x				x
PV21450F	Aristone 16x16	16x16	60mm	x					x
BN02020	Regular Bullnose	4x9	60mm	x					
BN02080	2-3/4" Remodel Bullnose	4x9	25mm	x					
BN02100	4" Remodel Bullnose	4x9	25mm	x					
CP21176A1020Z	Clay Pavers	4x8	50mm	x	x				x
PV21330	Mega Olde Towne	6x9, 9x9, 9x12	60mm	x	x				x
PV21340	Olde Towne	4x6, 6x6, 6x9	60mm	x	x	x			x
PV21385	Olde Towne 2pc	6x6, 6x9	60mm	x	x	x			x
PV21380	Olde Towne 6x9	6x9	60mm	x	x	x			x
PV21420	Park Plaza 8x8	8x8	60mm	x	x	x			
PV21430	Park Plaza 8x12	8x12	60mm	x	x				x
PV21440	Park Plaza 12x12	12x12	60mm	x	x				x
PV21450	Park Plaza 16x16	16x16	60mm	x					x
PV21443	Park Plaza 12x24	12x24	60mm	x					x
PV41445	Park Plaza 12x24	12x24	100mm	x					x
PV214155	Park Plaza 24x24	24x24	60mm	x					x
PV21705	Plank 4x12	4x12	60mm	x	x				x
PV21710	Plank 4x16	4x16	60mm	x					x
PV31715	Plank Combo	4x12, 4x16	100mm	x	x	x			x
PV21230	Roma	4x8, 8x8, 8x12	60mm	x	x				
PV21490	Stonehurst	6x9, 9x9, 9x12	60mm	x	x				x
PV21040G	Shellstone 4x8	4x8	60mm	x					x
PV21420G	Shellstone 8x8	8x8	60mm	x					x
PV21430G	Shellstone 8x12	8x12	60mm	x					x
PV21440G	Shellstone 12x12	12x12	60mm	x					x
PV21450G	Shellstone 16x16	16x16	60mm	x					x
PV21210	Templehurst	9-1/4x12-1/2, 12-1/2x12-1/2, 12-1/2x22	60mm	x					x
PV31390	Tuscany	4x4	100mm	x	x	x			x
PV2410	Ultra Combo	8-3/4x8-3/4, 8-3/4x12-3/4	60mm	x	x				x

APPLI	CATION	MATRIX 🕨				R C			Å
NOTES			PEDESTRIAN	LIGHT VEHICULAR	MEDIUM VEHICULAR	HEAVY VEHICULAR	PERMEABLE	ADA COMPLIANT	
PRODUCT		SIZE (WxL)	THICKNESS	PEDE	LIGH	MED	HEAN	PERN	ADA
PORCELAIN PN1-0794	9x9	9x9	20mm	х					x
PN1-0795	9x18	9x18	20mm	x					x
PN1-088	24x24	24x24	20mm	x					x
PN1-0892	18x36	18x36	20mm	x					x
PN1-0887	12x24 Bullnose	12x24	20mm	x					x
PN1-0793	Multi Piece Combo	12x12, 12x24, 24x24							
PN1-0890P0106A	12x48 Etic Venice	12x48	20mm	x					x
	ECTION					I		I	
PV21040T	4x8 Brick Antiqued	4x8	60mm	х	x	x			x
PV21330T	Mega Olde Towne Antiqued	6x9, 9x9, 9x12	60mm	x	x				x
PV21340T	Olde Towne Antiqued	4x6, 6x6, 6x9	60mm	x	x	x			x
PV21385T	Olde Towne 2-pc Antiqued	6x6, 6x9	60mm	x	х	x			x
PV21380T	Olde Towne 6x9 Antiqued	6x9	60mm	x	х	x			x
PV21490T	Stonehurst Antiqued	6x9, 9x9, 9x12	60mm	x	х				x
REMODEL COLLE	CTION							·	
PV11040	4x8 Brick Remodel	4x8	30mm	x					x
PV11330	Mega Olde Towne Remodel	6x9, 9x9, 9x12	30mm	x					x
PV11340	Olde Towne Remodel	4x6, 6x6, 6x9	30mm	х					x
PV11490	Stonehurst Remodel	6x9, 9x9, 9x12	30mm	x					x
PV11410	Ultra Combo Remodel	8-3/4x8-3/4, 8-3/4x12-3/4	30mm	x					x
GREEN PAVERS								·	
EC03143	4x8 Permeable	4x8	80mm	x	х	x	x	х	x
PV21040E	4x8 Pervious	4x8	60mm	x	x				x
EC03144	Olde Towne Permeable	4x6, 6x6, 6x9	60mm	x	x	x		x	x
PV21340E	Olde Towne Pervious	4x6, 6x6, 6x9	60mm	x	x				x
EC04020	SF Rima*	8x8	80mm	х	x	x	x	x	x*
EC04040	Turf Block	15-3/4x23-5/8	80mm	х	x			x	

*SF Rima is ADA compliant when used with 1/2 joint



PORCELAIN - BRAVE PEARL

PORCELAIN >

The monolithic pieces of 20mm thick porcelain pavers have been designed for those looking for the perfect balance between technical functionality and aesthetic appeal. With superior durability, porcelain tiles are ideal for a variety of both residential and commercial applications. The non-slip surface finish provides a safe surface for patios, pool decks, pathways, and urban pedestrian malls.

atlas concorde

BEIGE CHROME GYPSUM

Standard Colors:





TOP: PORCELAIN - CHROME, BOTTOM: PORCELAIN - ETIC VENICE



AXI GREY

PORCELAIN ►

	9x9							12x24 Bulln	ose				
$\langle \rangle$	PRODUCT #	DIMENSIONS (in.)	THICKNESS (in.)	UNITS PER BOX	SF PER BOX	BOX WEIGHT (lbs.)		PRODUCT #	DIMENSIONS (in.)	THICKNESS (in.)	UNITS PER BOX	SF PER UNIT	UNIT WEIGHT (lbs.)
~	PN1-0794	9x9 (23cmx23cm)	0.8 (20mm)	11	6.25	60		PN1-0887	12x24 (30cmx60cm)	0.8 (20mm)	Sold as	2	18
				StaNdard Color	rs: AIX Beige, AIX C	endre, Dolmen Pro Mix		110-0007	12/24 (30011/00011)	0.8 (201111)	individual units	2	15
											Standard Colors: Be	ige, Chrome, G	ypsum, Pearl, Sand
								12x48 ETIC	VENICE				
	9x18						/	PRODUCT #	DIMENSIONS (in.)	THICKNESS (in.)	UNITS PER BOX	SF PER BOX	BOX WEIGHT (lbs.)
	PRODUCT #	DIMENSIONS (in.)	THICKNESS (in.)	UNITS PER BOX	SF PER BOX	BOX WEIGHT (lbs.)		PN1-0890P0106A	12x48 (30cmx120cm)	0.8 (20mm)	2	8 (4/Unit)	77
	PN1-0795	9x18 (23cmx46cm)	0.8 (20mm)	5	5.75	55		A A				Standar	d Colors: ETIC Venice
				Standard Color	rs: AIX Beige, AIX C	endre, Dolmen Pro Mix		and the second					
	16			A									



PRODUCT #	DIMENSIONS (in.)	THICKNESS (in.)	UNITS PER BOX	SF PER BOX	BOX WEIGHT (lbs.)
PN1-0892	18x36 (45cmx90cm)	0.8 (20mm)	2	9 (4.5/Unit)	87



24x24

AIX - BEIGE

≥	PRODUCT #	DIMENSIONS (in.)	THICKNESS (in.)	UNITS PER BOX	SF PER BOX	BOX WEIGHT (lbs.)
	PN1-088	24x24 (60cmx60cm)	0.8 (20mm)	2	8 (4/unit)	77
				Standard Cold	ors: Beige, Chrome, G	vpsum. Pearl. Sand

AIX - CENDRE DOLMEN PRO - MIX

Standard Colors: Beige, Chrome, Gypsum, Pearl, Sand

18x36

\geq	PRODUCT #	DIMENSIONS (in.)	THICKNESS (in.)	UNITS PER BOX	SF PER BOX	BOX WEIGHT (lbs.)
	PN1-0892	18x36 (45cmx90cm)	0.8 (20mm)	2	9 (4.5/Unit)	87

Standard Colors: Gypsum, Pearl, AXI Grey





Standard Colors: AXI Grey



ANTIQUED COLLECTION > RUSTIC. WEATHERED. CHISELLED.

MEGA OLDE TOWNE ANTIQUED - CAPPUCCINO

Through our unique tumbling process, Tremron's antiqued collection provides all the handsome features of the traditional style paver with an added vintage look and feel. Possessing the same versatility and durability of their modern-style counterparts, antiqued pavers have a weathered look straight out of Old-World towns.



OLDE TOWNE ANTIQUED - GRANITE

ANTIQUED COLLECTION ►



4x8 Brick Antiqued

PRODUCT #	DIMENSIONS (in.)	THICKNESS (in.)	SF PER CUBE	CUBE WEIGHT (lbs.)
PV21040T	4x8	2-3/8	120	3,120



Stonehurst An	tiqued
PRODUCT #	DIMENSI
PV21490T	6x9, 9x



Mega Olde Towne Antiqued

PRODUCT #	DIMENSIONS (in.)	THICKNESS (in.)	SF PER CUBE	CUBE WEIGHT (lbs.)
PV21330T	6x9, 9x9, 9x12	2-3/8	116	3015







Olde Towne Antiqued

PRODUCT #	DIMENSIONS (in.)	THICKNESS (in.)	SF PER CUBE	CUBE WEIGHT (lbs.)
PV21340T	4x6, 6x6, 6x9	2-3/8	124	3225



Olde Towne 2pc Antiqued

PRODUCT #	DIMENSIONS (in.)	THICKNESS (in.)	SF PER CUBE	CUBE WEIGHT (lbs.)
PV21385T	6x6, 6x9	2-3/8	124	3225



Olde Towne 6x9 Antiqued

PRODUCT #	DIMENSIONS (in.)	THICKNESS (in.)	SF PER CUBE	CUBE WEIGHT (lbs.)
PV21380T	6x9	2-3/8	124	3225



TREMRON.COM

SIONS (in.)	THICKNESS (in.)	SF PER CUBE	CUBE WEIGHT (lbs.)
x9, 9x12	2-3/8	116	3015

SIONS (in.)	THICKNESS (in.)	SF PER CUBE	CUBE WEIGHT (lbs.)
4x4	4	72	2415

STONEHURST ANTIQUED - SAND DUNE



REMODEL COLLECTION > REMODEL. RENOVATE. OVERLAY.

MEGA OLDE TOWNE - SIERRA



MEGA OLDE TOWNE - SIERRA

Tremron's remodel pavers provide a cost benefit by eliminating the need to remove existing concrete prior to installation. All of Tremron's remodel pavers are manufactured according to the same standards as our full size pavers and are available in the same range of popular colors. This allows for a seamless transition from remodel pavers to full size pavers for patio extensions or where an existing entryway meets a driveway.

REMODEL COLLECTION ►



4x8 Brick Remodel

PRODUCT #	DIMENSIONS (in.)	THICKNESS (in.)	SF PER CUBE	CUBE WEIGHT (lbs.)
PV11040	4x8	1	106	1400

Pedestrian use only. Not for vehicular applications.



Mega Olde Towne Remodel

PRODUCT #	DIMENSIONS (in.)	THICKNESS (in.)	SF PER CUBE	CUBE WEIGHT (lbs.)
PV11330	6x9, 9x9, 9x12	1	116	1255
Pedestrian use only. Not fo	r vehicular applications			

edestrian use only. Not for vehicular applications.



Olde Towne Remodel

PRODUCT #	DIMENSIONS (in.)	THICKNESS (in.)	SF PER CUBE	CUBE WEIGHT (lbs.)
PV11340	4x6, 6x6, 6x9	1	104	1375
Podostrian uso only Not fo	r vohicular applications			

ise only. Not for vehicular appli



Stonehurst Remodel

PRODUCT #	DIMENSIONS (in.)	THICKNESS (in.)	SF PER CUBE	CUBE WEIGHT (lbs.)
PV11490	6x9, 9x9, 9x12	1	116	1255
Pedestrian use only. Not fo	r vehicular applications			

se only. Not for vehicular applicatior



Ultra Combo Remodel

PRODUCT #	DIMENSIONS (in.)	THICKNESS (in.)	SF PER CUBE	CUBE WEIGHT (lbs.)
PV11410	8-3/4x8-3/4, 8-3/4x12-3/4	1	107	2800



STONEHURST - SAND DUNE



GREEN COLLECTION ▶ PERMEABLE. PERVIOUS. ECO-FRIENDLY.

SF RIMA - GRANITE



TURF BLOCK - NATURAL GREY

Tremron's Green Collection offer aesthetic beauty, and engineered quality, while positively contributing to the surrounding environment. These specially designed pavers will reduce or eliminate storm water runoff and decrease flooding, while returning rainwater into the natural water table. In addition, Permeable Pavers also provide a sturdy paved surface for vehicular and foot traffic in parking areas, low volume roadways, driveways, patios, and walkways.



4x8 PERMEABLE - SIERRA

4x8 PERMEABLE ►

The 4x8 Permeable Paver has the appearance of a traditional paver, but with oversized joints to allow for water to infiltrate through the sub base releasing into the ground below. This reduces runoff and helps filter the rain water as it is reintroduced back into the ground water supply. Produced in a 3 ½" thickness, it can be used in both residential and heavy vehicular applications, and is compliant with the Americans with Disabilities Act.



4x8 #EC03143



SF RIMA ►

SF Rima permeable pavers will reduce or eliminate storm water runoff, which decreases flooding and relieves sewer systems. With a 3 1/8" thick profile, SF Rima provides a sturdy surface for vehicular traffic, making it perfect for both residential and commercial uses. With the unique spacer design, SF Rima can be installed nub to block, or nub to nub for increased water drainage and turf growth. SF RIMA - NATURAL GREY




NUB-TO-BLOCK 7.5% PERMEABILITY



NUB-TO-NUB 10% PERMEABILITY

8x8 #EC04020



TURF BLOCK - NATURAL GREY

TURF BLOCK ▶

Providing a permanent solution to soil erosion problems, Turf Block can be used in a wide variety of applications, from fire routes and parking areas to residential applications such as driveways and patios. Manufactured 3 1/8" thick, Turf Block provides a sturdy pavement for vehicular traffic that is perfect for both residential and commercial uses.



15-3/4x23-5/8 #EC04040

GREEN COLLECTION ▶



4x8 PERMEABLE

PRODUCT #	DIMENSIONS (in.)	THICKNESS (in.)	SF PER CUBE	CUBE WEIGHT (lbs.)	PERMEABILITY
EC03143	4x8	3-1/8	96	3,300	9.6%

4x8 PERVIOUS

PRODUCT #	DIMENSIONS (in.)	THICKNESS (in.)	SF PER CUBE	CUBE WEIGHT (lbs.)	PERVIOUS
PV21040E	4x8	2-3/8	120	3,120	YES



PRODUCT # DIMENSIONS (in.)

EC03144	4x6, 6x6, 6x9



OLDE TOWNE PERVIOUS

PRODUCT #	DIMENSIONS (in.)
PV21340E	4x6, 6x6, 6x9

SF RIMA

PRODUCT #	DIMENSIONS (in.)
EC04020	8x8



TURF BLOCK

PRODUCT #	DIMENSIONS (in.)
EC04040	15-3/4x23-5/8

Standard Colors:



SF per Cube: 94 / Cube Weight: 2200 lbs / Permeability: 40%

70

THICKNESS (in.)	SF PER CUBE	CUBE WEIGHT (lbs.)	PERMEABILITY
2-3/8	90	2,350	10.5%

THICKNESS (in.)	SF PER CUBE	CUBE WEIGHT (lbs.)	PERVIOUS
2-3/8	124	3,330	YES

THICKNESS (in.)	SF PER CUBE	CUBE WEIGHT (lbs.)	PERMEABILITY
3-1/8	99	2,900	7.5-10%

THICKNESS (in.)	SF PER CUBE	CUBE WEIGHT (lbs.)	PERMEABILITY
3-1/8	94	2,200	40%

Special Order Colors:



AUTUMN BLEND

GLACIER

SAND DUNE

GREEN COLLECTION >

Tremron's Green Collection offers aesthetic beauty and engineered quality while positively contributing to the surrounding environment. These specially designed pavers will reduce or eliminate stormwater runoff and decrease flooding, while returning rainwater into the natural water table. In addition, Permeable Pavers also provide a sturdy paved surface for vehicular and foot traffic in parking areas, low volume roadways, driveways, patios, and walkways.

Environmental Benefits of Permeable Pavers

• Surface Water Management

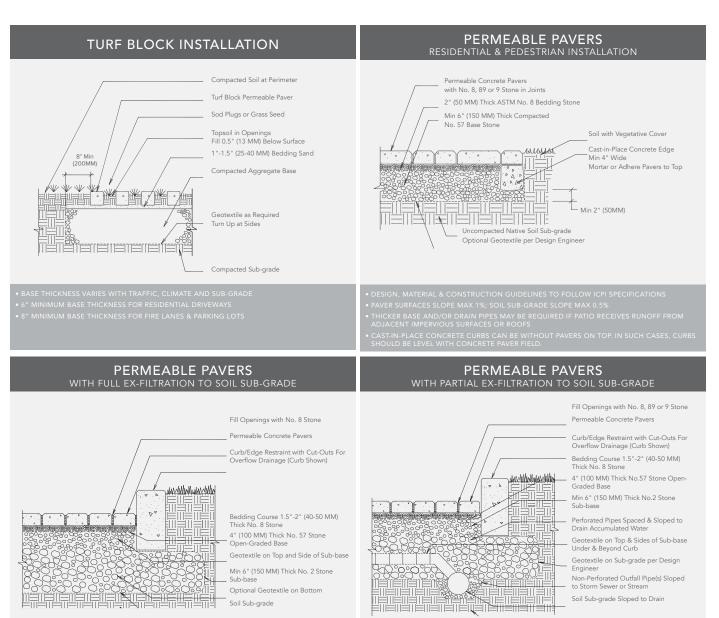
Stormwater drains back into native soil, recharging groundwater supplies and reducing stormwater runoff

• Reduce Landscape Irrigation Demand Recharges groundwater supplies

• Minimize Local Heat Island Effects

Permeable pavers are available in colors that have high SRI values which in turn help reduce heat island effects

The benefits of Permeable Pavers are well-documented, and their use by designers is encouraged. The United States Green Building Council (USGBC) recognizes Permeable Pavers as a best management practice (BMP) to control the quality and quantity of stormwater runoff. The USGBC Leadership in Energy and Environmental Design (LEED®) Green Building Rating System provides a variety of credits for projects that incorporate Permeable Paver Systems.




NO. 2 STONE SUB-BASE THICKNESS VARIES BY DESIGN (CONSULT ICPI SPECIFICATIONS)
 NO. 2 STONE MAY BE SUBSTITUTED WITH NO.3 OR NO.4 STONE

PAVER INSTALLATION PATTERNS

4x8 Brick Pavers

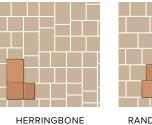


Mega Olde Towne



RANDOM RUNNING BOND HERRINGBONE

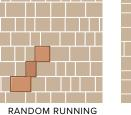
Olde Towne



RINGBONE

RANDOM RUNNING BOND

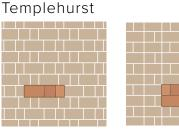
Stonehurst




BOND



PARQUET





RUNNING BOND

RANDOM





RUNNING BOND



STACK BOND



easy w reliabili great m

WALL BLOCKS

BEAUTY. QUALITY. VALUE.



STONEGATE® - SIERRA

Envision a place that family and friends gather to spend long summer evenings sharing laughter, or a place you can unwind on a cool crisp fall night with a glass of wine listening to the crackle of the fire with that special someone. This is a place where stories are told and memories are made. This place is home. Creating your perfect outdoor living space is made easy with Tremron pavers and wall blocks. With unmatched versatility and reliability, and backed by a 25-year warranty, you can rest assured that great memories are sure to follow for years to come.



STONEGATE[®] - SIERRA

STONEGATE[®] ►

Stonegate wall blocks are the perfect combination of function and style. Available in three unique shapes and sizes, they have a weathered, cut-stone appearance. The double-sided Stonegate wall blocks can be installed in patterns or irregularly, emulating the look of quaint European village stonework.





Medium

12-10x10x6

#RW03150



Small 6-4x10x6






AUTUMN BLEND

GRANITE

SF per Cube: 26 / **Cube Weight:** 2500 lbs / **Surface:** Tumbled Stonegate wall blocks are sold by the full cube only. Each cube contains a combination of 3 sizes of wall blocks.







TOP/BOTTOM: STONEGATE® - SIERRA



SIERRA

SAND DUNE



MUNICH - SIERRA

MUNICH >

Available in two different shapes, Munich wall blocks are simple and flexible with a seemingly endless variety of installation options, such as custom mailboxes, fire pits, seating walls, ponds, planters, and raised gardens. Further enhancing their beauty, each block is tumbled to create a natural, antique finish.



Full Block 12x8x4 #RW03800

Wedge Block 7-5x8x4 #RW03802





AUTUMN BLEND





TOP: MUNICH - AUTUMN BLEND, BOTTOM: MUNICH - SIERRA

Standard Colors:

SAND DUNE



MUNICH - SIERRA

FIRE PITS ▶

Create a natural gathering space for friends and family with a fire pit by Tremron. Whether you're roasting marshmallows over laughter and stories or sipping wine for two, memories are sure to be created year-after-year with this great feature added to your outdoor living space.



MUNICH 30" FIRE PIT KIT SHOWN WITH OPTIONAL ITEMS: SCREEN, FIRE PIT RING AND GRILL





AUTUMN BLEND

GRANITE





TOP: MUNICH - SIERRA, BOTTOM: MUNICH - SAND DUNE

Standard Colors:

SAND DUNE

WALL BLOCKS >



STONEGATE[®]

PRODUCT #	DIMENSIONS (in.)	HEIGHT (in.)	DEPTH (in.)	SF PER CUBE	CUBE WEIGHT (lbs.)
RW03150	SM: 6/4, MED: 12/10, LG: 16/14	6	10	26	2,500

STONEGATE[®] CAP



PRODUCT #	DIMENSIONS (in.)	HEIGHT (in.)	DEPTH (in.)	UNITS PER CUBE	CUBE WEIGHT (lbs.)
RW03151	8	3	12	126	2,756



MUNICH FULL BLOCK

PRODUCT #	DIMENSIONS (in.)	HEIGHT (in.)	DEPTH (in.)	UNITS PER CUBE	CUBE WEIGHT (lbs.)
RW03800	12	4	8	128	3,330



MUNICH WEDGE BLOCK

PRODUCT #	DIMENSIONS (in.)	HEIGHT (in.)	DEPTH (in.)	UNITS PER CUBE	CUBE WEIGHT (lbs.)
RW03802	7/5	4	8	72	1,100



STONEGATE® - SIERRA

COLOR MATRIX >	STANDARD COLORS							SPECIAL ORDER COLORS											
STANDARD COLORS X EXTENDED LEAD TIME COLORS	AUTUMN BLEND	CHARCOAL	t AL	DARK BROWN	GLACIER	LIGHT HUNTINGTON	NATURAL GREY	SAND DUNE	SANDSTONE	RA		PE	TE	COFFEE	DRIFTWOOD	GRANITE	HERITAGE	LION'S BRIDGE	TA EE
PRODUCT	AUT	CHA	CORAL	DAR	GLA	립	NAT	SAN	SAN	SIERRA	TAN	TAUPE	WHITE	сог	DRIF	GRA	HER	ГО	CANTA
PAVERS																			
4x8 Brick	•	x	x		•		х	•	х	•	х	x	х	х	х	x	x		>
Mega Olde Towne	•				•			•		•				x		x	x	x	>
Olde Towne	•				•			•		•				x	x	x	x	x	>
Olde Towne 6x9	•	x			•			•		•	х	x		x	x	x	x	x	>
Park Plaza	x	x		-	x			x	x	x	x	x	х			x		x	-
Plank		x	x	x		x	x	~	x	~	x	x	x					~	-
Stonehurst	•						~	•	~	•	~	~	~	x		x	x	x	>
Templehurst	•				•			•		•				~		Ê			ŕ
	•			-	• ×			-		• x						x			F
Tuscany	x			-	×			x		×									
Ultra Combo ANTIQUED COLLECTION	~				^			^		^									
		x	v				x		х		х	x	v	v	х	v	x		>
4x8 Brick	•	^	X		•		^	•	^	•	^	^	х	x x		x x		x	+
Mega Olde Towne	•				•			•		•							X)
Olde Towne	•			-	•			•		•				X	х	X	X	x)
Stonehurst	•				•			•		•				х		X	x	х)
Tuscany					Х					Х						X			
REMODEL COLLECTION																			
4x8 Brick	•	X	X		•		X	•	х	•	х	х	х	х	х	X	X)
Mega Olde Towne	•				•			•		•				х		X	x	х)
Olde Towne	•				•			•		•				x	х	x	x	x)
Stonehurst	•				•			•		•				х		X	X	х)
Ultra Combo	X				Х			Х		х									
GREEN PAVERS																			
4x8 Permeable	X	X			X		X	х		х						X			
4x8 Pervious	x			-	x			x		x						X	x		-
Olde Towne Permeable	X				х			х		х						X	x		_
Olde Towne Pervious	x				х			х		х						X	x		_
SF Rima	X				х		х	х		х						X	x		_
Turf Block							Х												
ARCHITECTURAL PAVERS																			
Aristone				-			x		х				Х						_
Shellstone			X				Х		х				Х						
BULLNOSE PAVERS																			
Regular Bullnose	x	X	X		x			х	х	х	х	х	Х					х	_
2-3/4 Remodel Bullnose	x	x	X	-	х			х	х	х	х	х	х			\vdash		х	
4 Remodel Bullnose	х	X	x		Х			х	х	Х	Х	х	Х					х	
WALL BLOCKS & CAPS																			f
Munich	x			-	х			х	х							X			
Stonegate - Block/Cap	Х				Х			Х	х							x			
CEMENT																			F
Grey Cement		x		x			х				х	х		х	х	x	x		
White Cement	x		x		х	x		х	х	х			х					х	

COLOR MATRIX - PORCELAIN ►

- STANDARD COLORS

X EXTENDED LEAD TIME COLORS	AIX - BEIGE	AIX - CENDRE	AXI GREY	BEIGE	CHROME	DOLEMN PRO - MIX	ETIC VENICE	GYPSUM	PEARL	SAND
PORCELAIN										
9x9	•	•				•				
9x18	•	•				•				
24x24				•	•			•	•	•
18x36			•					•	•	
12x24 Bullnose				•	•			•	•	•
12x24 Etic Venice							•			
18x36 AXI Grey			•							

SPECIAL ORDER COLORS ▶





DRIFTWOOD



LION'S BRIDGE

STANDARD COLORS

* Product styles, shapes, and color availability are subject to change without notice.









SANTA FE

GATOR CLEANERS



EFFLORESCENCE CLEANER 1 GALLON



OIL & GREASE REMOVER 1 QUART





RUBBER, PAINT, TAR REMOVER

1 QUART



SEALER STRIPPER 5 GALLON

GATOR SEALERS

5 GALLON

RUST REMOVER

1 GALLON





LOW GLOSS SEALER + COLOR ENHANCER 5 GALLON

HIGH GLOSS SEALER + COLOR ENHANCER 5 GALLON

NATURAL LOOK SEALER





NATURAL STONE SEALER 1 GALLON



SATIN LOOK SEALER 5 GALLON

GATOR TILE SYSTEM PORCELAIN INSTALLATION









GATOR FABRIC

GATOR BASE

GATOR SPACER

GATOR BASE





- · Aids in the installation of porcelain tile
- Equivalent to 288 lbs (130 kg) of crushed stone
- Replaces 6 in (15 cm) of compacted crushed stone
- · Evacuates water through the channel
- · Manufactured using lightweight high-density polypropylene
- Environment-friendly and 100% recyclable
- · Extremely durable, will not degrade in the ground
- Designed with a tongue and groove system

The creation of the Gator Tile System allows for the installation of porcelain tile directly on top of the Gator Base using the Gator Spacer to provide uniform spacing and unparalleled stability. The Gator Spacer has been

binding all units together.

designed to provide the right support, load transfer and a monolithic surface

The spacer can be cut into either a half- or a quarter-unit (using an utility knife) to be used along the edge of a building or the Gator Edge. Take note that the spacer bar needs to be kept in place to ensure exact spacing when laying the tile.



GATOR ACCESSORIES

QUALITY IS OUR STRENGTH



EDGE RESTRAINTS 8' LENGTHS TWIST & LOCK CONNECTION

Gator Edge Flex is made with 100% Polypropylene Copolymer. This provides great strength and greater flexibility. The Flex model is used for all curved applications such as walkways, paths, entrances.



GATOR BLOCK BOND XP 10 OZ TUBE PERMANENT BOND IN 24 HRS

Gator Block Bond Adhesive is one of the strongest polyurethane adhesives on the market. It is specially formulated for bonding concrete, natural stones, blocks, bricks and pavers.





Gator G2 Polymeric Sand is made with a state-of-the-art manufacturing process where calibrated sand is mixed with sophisticated intelligent polymers. This new generation of Intelligent Polymers neutralizes haze and dust. The polymeric sand application is now dust-free and haze-free. No blower is needed and the intelligent polymeric sand requires only one watering.



G2 SUPERSAND

50 LB BAG

BEIGE SLATE GREY

86

GATOR SAND



G2 GATOR MAXX 50 LB BAG

FOR JOINTS UP TO 4"

FOR JOINTS UP TO 2"









GATOR EDGE



GATOR SCREWS



GATOR SAND



GATOR SPACER CALCULATIONS

•	•	1		•
•	-	-	-	-•
•	-	-	•	•
	_	-	_	•
			1	

24" x 24" Tiles Square feet x 0.4 = number of spacers

	•	-	-	•
	•	•	•	
I	•	•	\bullet	•
I	•	•	\square	•
I	•	·	·	• 🗡

18" x 36" Tiles Square feet x 0.75 = number of spacers

COMPLETE PORCELAIN TILE INSTALLATION INSTRUCTIONS www.tremron.com/porcelain-installation





OLDE TOWNE - SAND DUNE, 4x8 PAVER - SANDSTONE AND STONEGATE® - SAND DUNE

LIGHTING



OCEAN HARBOR LIGHT Energy Efficient LED Light Length: 11" Height: 9 3/4" Base: 6"x4"



GARDEN TERRACE LIGHT Energy Efficient LED Light Length: 6"x6" Height: 10 3/4" Base: 4"x4"



WALL LED LIGHT KIT 4 Wall Mounted Light Fixtures 1 Low Voltage Transformer 8 Waterproof Wire Connectors 100' 14Ga Wire

NOTES



DESIGN CENTERS

JACKSONVILLE 9440 PHILIPS HWY, STE 6 JACKSONVILLE, FL 32256 (904) 886-1970

ORLANDO 402 NORTHLAKE BLVD, #1030 ALTAMONTE SPRINGS, FL 32714 (407) 834-0997

CUSTOMER WARRANTY THE TREMRON GUARANTEE

Tremron, LLC ("Tremron"), having its headquarters located at Five Concourse Parkway, Atlanta, GA 30328, warrants its products to be of merchantable quality if installed in accordance with applicable ICPI (www.icpi.org) or NCMA (www.ncma.org) standards. The product is not warranted as suitable for any use or purpose other than for residential application and the purpose for which the product is generally intended. This warranty does not cover standard manufacturing variations, color variations/matching or efflorescence. Tremron is not responsible for installation of the product or defective conditions caused by installation, abuse, impact, abrasion or alteration of the product, earth-shifts, excessive or unforeseen site conditions, acts of God or application of de-icing salt or other chemicals to the product. Liability under this warranty, if the product is found to be defective, is LIMITED to the replacement of the defective product, or at Tremron's option, the refund of the purchase price of the defective product. Tremron does not guarantee that the shape or color will be available in the future and will provide an alternate shape or color from its current product line as determined by Tremron at the time of an accepted warranty claim. This warranty is valid for the 25 years from the date of the delivery of the product. This warranty is non-transferable. In the event of a claim under this warranty, notice must be given to Tremron, together with original proof of purchase, at its headquarters by sending a letter to: Tremron, LLC a/s Warranties, Five Concourse Parkway, Atlanta, GA 30328. THIS WARRANTY IS ISSUED AND ACCEPTED IN LIEU OF ANY AND ALL OTHER EXPRESS WARRANTIES AND EXPRESSLY EXCLUDES LIABILITY FOR LABOR, FREIGHT AND OTHER COSTS ASSOCIATED WITH REMOVAL AND REPLACEMENT OF THE DEFECTIVE PRODUCT AND FOR INDIRECT AND CONSEQUENTIAL DAMAGES.

Due to variations in the printing and photographic processes, actual appearance and color of our products may differ from the appearance reflected in our website or in any of our brochures or other product literature and appearance and color may differ from one brochure or other product literature to the next. Please be advised that this warranty does not cover those appearances and color variations.

Once installed, our products are deemed accepted in terms of surface texture, shape, size, split face geometry, color, color blending and all other aesthetic features.



MANUFACTURING FACILITIES

ATLANTA 1436 MUNICIPAL PKWY DOUGLASVILLE, GA 30134 (404) 968-8280

JACKSONVILLE 2885 ST. CLAIR STREET JACKSONVILLE, FL 32254 (904) 359-5900

ARCADIA 3144 HIGHWAY 17 NE ARCADIA, FL 34266 (863) 491-0990

POMPANO 1251 NE 48TH ST, POMPANO BEACH EL 33064 (954) 418-0000

BOWMAN 150 ARISTA RD BOWMAN, SC 29018 (803) 829-1731

MIAMI 11321 NW 138TH ST MEDLEY EL 33178 (305) 825-9000

LAKELAND 1030 AIRPORT RD LAKELAND, FL 33811 (863) 603-0995

BOCA RATON 2621 N FEDERAL HWY, STE P BOCA RATON, FL 33431 (561) 338-9553

NAPLES 2403 TRADE CENTER WAY, STE 7 NAPLES, FL 34109 (239) 314-7395



STONEGATE® - SIERRA

